RH 580



THE SENATOR MEASURE

At Senator we measure the true length of the boat, we don't include the overhangs to make our boats seem longer than they are = more boat for your buck.

Overall length

6.12m

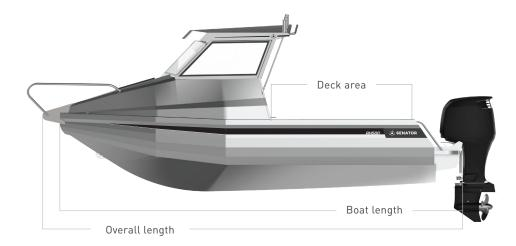
Boat length


5.94m

Deck Area

3.20m²

(Width 1.70m x Length 1.60m)





/ SPECS

Beam external	2.20m
Beam internal	1.70m
Pontoon thickness	3mm
Hull thickness	5mm
Treadplate floor	4mm

Transom dead rise	17°
Transom	635 mm (25")
Height on trailer	2.80m
Length on trailer	7.00m
Width on trailer	2.27m

Approx towing weight	1360kg
HP rating	90-130hp
Recommended HP	90-135hp
Standard fuel tank	140Ltrs

RH 580



/ STANDARD FEATURES

Everything you need - nothing you don't.

- \checkmark 5 year warranty on hull
- ✓ Marine grade alloy
- ✓ Anchor storage
- ✓ Sealed Perspex hatch
- ✓ BEP 6-way switch panel
- √ Bilge pump
- ✓ Bollard & cleats
- ✓ Twin duckboard
- √ Fair lead & roller
- √ Fully welded deck
- √ Fender rail
- ✓ Grab rails on transom
- Ladder with grab rails
- ✓ Pedestal swivel seats
- ✓ Portofino style transom
- √ Pontoon Rod holders x 4
- ✓ Upholstered pedestal swivel seats
- √ Rocket launcher rod racks
- √ Rotary steering
- ✓ Upholstered seats
- √ Twin duckboard
- √ Transducer mount plate

/ SAFETY

Have fun out there - then get home safe.

- ✓ Built to survey standards
- ✓ Reserve Buoyancy
- √ 5 x Pressue tested and sealed Buoyancy chambers
- ✓ Senator fuel breather system
- ✓ LED Navigation Lights
- ✓ Tinted safety glass
- ✓ Grab rails on rear of cabin
- ✓ Non skid walk around

/ POPULAR OPTIONS

Exterior

- + 2-rung dive ladder
- + Alloy Cleats (can be fitted with reinforcement plate)
- + Anchor locker separate (dependant on anchor size)
- + Auxillary outboard mount (small)
- + Bait board and hoop style ski pole combined
- + XL or Medium sized baitboard options
- + Burley pot & chopper
- + Capstan (auto) bow set up with internal SoPac hatch
- + Capstan mount plate
- + Cockpit side shelves
- + Deck wash pick up tube with valve
- + Dive ladder upgrade to CNC type
- + Handrail around the side of pontoon
- + Hull plate upgrade to 6mm
- + King / queen seat upgrade from pedestal (pair)
- + Ladder with Grab Rails
- \pm Lift out Cray boom (mounted inboard of pontoon, on plates) include winch mount
- + Lift off cray boom (mounted on top of pontoon, swinging against cabin) include winch mount
- $+\,$ Radar Wing with through rod holders

Interior

- + Clip-on box queen seat for std pedestal include squab [each]
- + Cloth upholstery upgrade
- Pedestal seat (include seat, include squabs)
- + Deluxe (rolled) upholstery upgrade for King/Queen seats
- + Clip-on box queen seat for std pedestal include squab [each]
- + Fully weld K/Q to deck with hatch
- + Sliding bench seat
- + Sliding window assembly upgrade
- + Toilet
- + Twin internal hand rails
- + Forward bunks including padded squabs per side
- + Forward Cabin Squabs
- + Cloth upholstery upgrade
- + Bunk extension, back to seat, include squab
- + Upgrade 1500 seat to 3000, std squabs

RH 580




/ CUSTOM OPTIONS

GET EXACTLY THE BOAT YOU WANT

Senator boaties all have different needs. Our custom options give you the choice to keep it real simple, or pimp your Senator to the max.

- ✓ Bunk extensions, back to seat, include squab
- ✓ Dive ladder upgrade to CNC type
- Extend dash to floor/ bunk step
- √ Keel wear strip
- ✓ Lengthen cabin up to 300mm
- ✓ Roof overhang extension
- √ Roof canopy extension
- √ Transom pipe rails with CNC Dive ladder
- Steering wheel options
- ✓ Boat wrap see custom graphic examples
- SeaDeck or Udek flooring (note that this flooring cannot be applied to standard treadplate floor)
- ✓ Minn Kota® the world's leading manufacturer of electric trolling motors.



+ OVER 100 MORE OPTIONS, JUST TALK TO US!







CUSTOM OPTIONS

Get exactly the boat you want

We know that every boatie has different needs. That's why a standard Senator comes with all of the 'must-haves' to ensure the utmost safety and usability. Then we put you in control of the 'nice-to-haves' that will make the boat just right for YOU.



GREAT RIDING

The legendary Senator ride

Let's face it, New Zealand can throw some ugly conditions our way. That's why when we design and build our boats, comfort is king. With higher cabin heights and stable great-riding hulls, you'll always feel safe and secure in a Senator.



TRUE MEASURES

More boat for your buck

When comparing boats, look at the real measure. At Senator we measure the true length of the boat, we don't include the overhangs to make our boats seem longer than they are. More boat for your buck!



BIGGER DECK

Bigger is always better

Every inch matters at the business end of your boat. Over the decades we've refined our decks to be the biggest in class, offering you and your mates the ultimate play area to do what you love.



BUILT TO SURVEY STANDARDS

Unparalleled buoyancy

Senator's construction standards have been developed through close partnership between our design and build team and of course - boaties just like you. The Senator Standard has become New Zealand's benchmark in pontoon boatbuilding.



100% KIWI MADE

Built by boaties, for boaties

We bring together a 'best-of-breed' design, boat building and finishing team. This gives Senator confidence that their boat is built by people who understand their needs. Senator is always listening, so if you have any ideas about how we can improve our designs to lead to a better day out on the water, we're all ears!

SENATOR HO

0800 736 286

21 Hamilton Place, Onekawa, Napier 4110 New Zealand

GET IN TOUCH WITH YOUR NEAREST DEALER

Whangarei Warren Hay Marine, 09 430 2666 Auckland Auckland Marine Centre, 09 271 1575
Hamilton Rollos Marine, 0800 804 809 Gisborne Harbourview Marine, 06 868 8686
Hawke's Bay Hawke's Bay Marine, 06 843 5001 Kapiti Coast Boat City Paraparaumu, 04 298 5931
Nelson Haven Pleasure Boats, 03 548 5864 Christchurch Mr Boats, 03 384 2726
Timaru Mr Boats, 03 684 4107